Fax: +974 444 19578

البنك التجاري للخدمات المالية (ذ.م.م.) ص.ب ٢٣٢٣، الدوحة، قطر هاتف: ٩٧٢٢ ع٩٧٤ ع٩٧٠ فاكس: ٩٧٧٨ ع٩٧٤ ع٩٧٨



April 20, 2023

GLOBAL MARKETS

Indicas	Closing	Cha	nge	Perforn	nance
Indices	Level	Value	(%)	MTD (%)	YTD (%)
Global					
S&P 500	4,154.5	(0.4)	(0.0)	1.1	8.2
Dow Jones Ind. Average	33,897.0	(79.6)	(0.2)	1.9	2.3
Nasdaq 100	13,088.7	(3.1)	(0.0)	(0.7)	19.6
FTSE 100	7,898.8	(10.7)	(0.1)	3.5	6.0
DAX 30	15,895.2	12.5	0.1	1.7	14.2
CAC 40	7,549.4	15.8	0.2	3.1	16.6
BIST 100	5,061.2	42.5	0.8	5.2	(8.1)
Nikkei	28,606.8	(52.1)	(0.2)	2.0	9.6
Hang Seng	20,367.8	(282.8)	(1.4)	(0.2)	3.0
Shanghai Composite	3,370.1	(23.2)	(0.7)	3.0	9.1
BSE Sensex	59,567.8	(159.2)	(0.3)	1.0	(2.1)
GCC					
QE Index	9,948.0	(4.5)	(0.1)	(2.6)	(6.9)
Saudi Arabia (TASI)	11,163.6	NA	NA	5.4	5.8
UAE (ADX)	9,633.8	(4.3)	(0.0)	2.2	(5.7)
UAE (DFM)	3,471.0	(40.7)	(1.2)	1.9	4.0
Kuwait (KSE)	7,123.2	(2.8)	(0.0)	1.0	(2.3)
Oman (MSM)	4,743.5	(5.5)	(0.1)	(2.5)	(2.7)
Bahrain (BAX)	1,885.1	1.4	0.1	(0.1)	(0.5)
MSCI GCC	694.2	(0.2)	(0.0)	3.5	(0.0)
Dow Jones Islamic	5,363.0	(10.1)	(0.2)	0.6	10.6
Commodity					
Brent (USD/bbl)	83.1	(1.6)	(1.9)	4.2	1.2
WTI (USD/bbl)	79.2	(1.7)	(2.1)	4.6	2.9
Natural Gas (USD/mmBTU)	2.2	(0.1)	(6.1)	0.3	(44.3)
Gold Spot (USD/t oz.)	1,995.2	(12.2)	(0.6)	1.3	8.5
Copper (USD/lb)	4.1	(0.0)	(0.4)	(0.8)	8.1
Source: Refinitiv Eikon					

QATAR MARKET OVERVIEW

GCC Fundamentals	P/E (x)	P/B (x)	Dividend Yield (%)	Value Traded (USD mn)
Qatar All Share	11.0	1.1	4.7	69.2
DSM 20	11.0	1.2	4.9	61.5
Saudi Arabia (TASI)	17.7	2.4	3.3	1,349.3
UAE (ADX)	16.2	2.4	2.2	248.5
UAE (DFM)	9.5	1.2	5.1	112.0
Kuwait (KSE)	17.4	1.5	3.2	225.0
Oman (MSM)	10.8	0.8	4.8	1.8
Bahrain (BAX)	7.8	0.9	5.7	1.1
Source: Refinitiv Eikon				

Source: Refinitiv Eikon Qatar Trading Activity	Close	1D Ch	ange	Porforr	nance	Vol.	P/E
Qatai Traulig Activity		Value	(%)	Performance YTD YoY (%) (%)		('000)	TTM
Top Gainers							
QLM LIFE	3.3	0.3	10.0	(31.2)	(38.5)	10.0	14.0
QATAR INS CO	1.8	0.1	4.6	(6.7)	(26.7)	157.0	84.5
GULF WAREHOUSI	3.6	0.1	3.0	(10.5)	(14.8)	3,397.7	8.9
QATARI INV GRP	1.6	0.0	2.9	(4.4)	(33.7)	1,553.8	12.2
QA INTL IS BK	9.9	0.3	2.6	(4.8)	(21.1)	783.8	15.2
Top Losers							
QA NAT CEMENT	3.9	(0.2)	(4.0)	(20.2)	(25.6)	360.8	11.8
INMA HOLDING	3.5	(0.1)	(2.8)	(14.8)	(36.1)	1,145.7	42.1
QA ISLAMIC BK	17.3	(0.4)	(2.3)	(6.7)	(32.1)	1,477.8	10.6
ESTITHMAR HLD	2.1	(0.0)	(1.9)	17.8	(13.2)	9,324.7	23.7
LESHA BANK	0.9	(0.0)	(1.9)	(17.3)	(37.4)	2,825.4	13.7

Source: Refinitiv Eikon; Note: Prices are in local currency.

MARKET COMMENTARY

Global

The S&P 500 ended virtually unchanged on Wednesday while the Dow dipped as investors digested a mixed bag of corporate earnings, including upbeat reports from medical technology companies, countered by weakness in Netflix shares. The S&P 500 and Nasdaq ended with fractional changes on the day and the DJIA down 0.2%.

European shares closed a touch lower after a warning from Dutch chip company ASML weighed down technology stocks, while a rise in shares of insurers limited overall declines. The pan-European STOXX 600 index fell 0.1% but was still hovering around its 14-month highs.

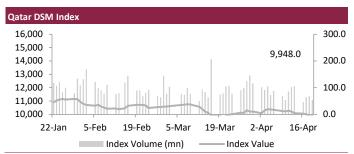
Japan's Nikkei share average ended 0.2% lower, snapping an eight-day rally, dragged down by heavyweight technology stocks as investors took a breather. Chinese stocks fell, as an uneven economic recovery after China dropped the zero-COVID policy and some contradictory macro data in the first quarter kept investor sentiment weak.

GCC

Most stock markets in the Gulf ended lower on Wednesday in thin trade ahead of Eid al-Fitr holidays and weighed by concerns around interest rate hikes. Saudi was close for Eid. Dubai's main share index declined 1.2%, dragged down by a 5.2% slide in Dubai Electricity and Water Authority as the stock traded ex-dividend. In Abu Dhabi, the index ended flat.

Qatar

Qatari Stock index ended 0.1% lower, hit by the Qatar National Cement (-4%) and the Inma Holding (-2.8%) were the top losers of the day. Out of the 46 traded stocks, 17 advanced and 29 declined. Total traded volume in the market was lower than the previous trading session. The Insurance index up 3.6% and the Consumer Goods and Services index advanced by 0.9% while Real Estate index declined by 0.9%.



Source: Refinitiv Eikon

bourcer negiment Enton		
QE Sector Indices	Closing Level	1D Change (%)
Banks & Financial Services	4,110.9	0.1
Consumer Goods & Services	7,642.3	0.9
Industrials	3,908.1	(0.4)
Insurance	2,029.5	3.6
Real Estate	1,436.2	(0.9)
Telecoms	1,468.9	(0.4)
Transportation	4,253.6	0.7
Source: Refinitiv Eikon		

Qatar Trading Summary	Buy (%)	Sell (%)
Qatari Individuals	31.5	25.1
Qatari Institutions	28.6	32.1
Qatari – Total	60.1	57.2
Foreign Individuals	11.8	11.8
Foreign Institutions	28.0	31.0
Foreign – Total	39.9	42.8

Source: Qatar Exchange

Tel: +974 4449 5522 Fax: +974 444 19578 البنك التجاري للخدمات المالية (ذ.م.م.) ص.ب ٢٣٣٣، الدوحة، قطر هاتف: ٩٧٤ ٤٤٤٩ ٩٧٢+ فاكس: ٩٧٧٨ ٤٤٤٤ ١٩٧٨+



April 20, 2023

GLOBAL NEWS

- According to a Federal Reserve study published last week, economic activity in the US has changed little in recent weeks, while employment growth has dropped slightly, and price increases appear to have slowed. (Source: Reuters)
- Morgan Stanley's profit exceeded forecasts in the first quarter, as wealth management revenue increased, offsetting declines in investment banking and trading revenue. (Source: Reuters)
- Eurozone inflation dropped last month, but underlying readings remained persistently high, Eurostat said, confirming earlier figures that sparked concerns about the durability of price pressures at the European Central Bank. (Source: Reuters)
- Official data indicated that Britain was the only country in Western Europe with double-digit inflation in March, after it decreased less than predicted, supporting predictions that the Bank of England will hike interest rates again in May. (Source: Reuters)
- The monthly Reuters Tankan survey found that big Japanese manufacturers remained negative in April for the fourth consecutive month, as worries about Western banks contributed to slowing global economy, dimming chances for an export-led rebound. (Source: Reuters)
- Foxconn, Taiwan's electronics behemoth, is considering extending its electric vehicle output globally, establishing production locations where there is demand, according to the company's newly appointed EV business leader. (Source: Mainichi)
- China's GDP growth rebounded to a stronger-than-expected 4.5% YoY target in the Q1-23, up from 2.9% in the Q4-22, indicating a steady rebound amid the gradual normalization of production, according to National Bureau of Statistics data. (Source: China Daily)
- Despite hurdles and external uncertainties, China's industrial rebound is picking up speed. This is due to a sustained increase in domestic production and demand. This good trend is projected to continue as policy assistance restores market confidence and optimistic signals indicate heightened expectations among businesses. (Source: China Daily)
- According to a gaming agency report, the gaming business in Turkey would receive USD 424.7mn in investment in 2022, a 60% increase YoY. According to a study by Gaming in Turkey, the investment was distributed to 23 Turkish enterprises last year. (Source: Daily Sabah)

GCC NEWS

- Dubai's real estate business saw transactions totaling USD 42.7bn in the first quarter of this year, an increase of 80% from Q1-22. Dubai's real estate sector is one of the primary drivers of economic growth. (Source: Zawya)
- According to Henley & Partners, which follows private wealth and investment movement trends globally, and global wealth intelligence provider New World Wealth, Dubai is one of the fastest-growing locations for the super-rich. (Source: Zawya)
- Dubai Islamic Bank, the UAE's largest Islamic lender, increased its net profit by 12% YoY to AED 1.5bn (USD 408mn) in Q1-23, owing to stronger revenues and lower impairments. Increased revenue and lower impairments aided the bottom line. (Source: Zawya)
- The Abu Dhabi Department of Culture and Tourism has created a new AED 360mn (USD 98mn) Abu Dhabi Culinary Investment Fund to help introduce top brands to the UAE capital over a five-year period. (Source: Trade Arabia)
- Dr. Sultan bin Ahmed Al Jaber, Minister of Industry and Advanced Technology, COP28 President-Elect, and UAE Governor of the Asian Infrastructure Investment Bank, and Jin Liqun, President of AIIB, signed the Host Member Agreement for the AIIB's Interim Operational

- Hub in the UAE on the Abu Dhabi Global Market, the AllB's first overseas office. (Source: Emirates News)
- The Asian Infrastructure Investment Bank has announced intentions to create an interim operational hub at the Abu Dhabi Global Market in the UAE. In 2015, the UAE became a founder and permanent member of AIIB. (Source: Trade Arabia)
- Mubadala Investment Co. of Abu Dhabi and British Columbia Investment Management Corporation, a Canadian pension investment manager, have invested in Cube Highways Trust, an infrastructure investment trust in India. (Source: Zawya)
- According to Argaam, Saudi Arabia's holdings of US Treasuries reached USD 111.7bn in February, up USD 690mn from USD 111bn in January. Saudi Arabia's holdings of US Treasuries totaled USD 99.9bn in long-term bonds, accounting for 89% of the total value. (Source: Arab News)
- Credit facilities to MSME in Saudi Arabia reached SAR 229.3bn (USD 61.4bn) in 2022, up 13% over the previous year, according to official estimates. The growth of MSMEs is crucial for Saudi Arabia to materialize the goals outlined in Vision 2030, as the Kingdom is now on a path of economic diversification. (Source: Arab News)
- The Saudi Authority for Industrial Cities and Technology Zones (Modon) reported a total investment of SAR 3.34bn (USD 889mn) from the private sector in the Q1-23, a 77% increase over the same period last year. (Source: Trade Arabia)
- Oman Power and Water Procurement Company has completed a technical and economic feasibility assessment for developing an electric power generation facility using garbage in collaboration with Oman Environmental Services Holding. (Source: Times of Oman)
- Investment Minister Kholoud Saqqaf met virtually with Omani Minister of Commerce, Industry, and Investment Promotion Qais bin Mohammed Al Yousef to discuss ways to strengthen investment relations to help the economies of the two nations. (Source: Gulf News)
- Sparrows Group, a leading engineering and maintenance services provider to the worldwide energy and industrial sectors, has won its first significant contract in Kuwait. The scope of work involves the maintenance and provision of compliance certifications for onshore rigs across multiple sites. (Source: Trade Arabia)

QATAR NEWS

- Qatar Islamic Bank, Qatar's leading digital bank, has launched a series of initiatives as part of its CSR program to support the local community during Ramadan, in collaboration with Qatar Charity and Qatar Society for Rehabilitation of Special Needs. (Source: Gulf News)
- ▶ The Qatar Financial Centre Authority, the legal and tax arm of the Qatar Financial Centre, a leading onshore financial and business centre in the region, has signed an agreement with SettleMint NV, a trusted blockchain technology platform, to collaborate on blockchain and digital asset initiatives in the financial industry. (Source: The Peninsula)
- According to its financial results for the Q1-23, Vodafone Qatar maintained its growth trajectory in Q1-23, reporting a net profit of QAR 133mn for the three months ended March 31, 2023, representing a 24.2% YoY increase. (Source: Gulf News)
- Aamal Company, one of the Gulf region's most diverse conglomerates, reported an 18.8% YoY growth in net profit to QAR 87.5mn in the first three months of this year. Total revenue increased 12.8% YoY to QAR 511.4mn in the Q1-23. (Source: Gulf News)
- The Qatar Financial Centre Authority and SettleMint, a blockchain technology platform, have signed a MoU to collaborate on blockchain and digital asset initiatives in the financial industry. (Source: Gulf News)

Commercial Bank Financial Services (L.L.C.)
PO Box 3232, Doha, State of Qatar
Tel: +974 4449 5522
Fax: +974 444 19578

البنك التجاري للخدمات المالية (ذ.م.م.) ص.ب ٢٣٣٣، الدوحة، قطر هاتف: ٩٧١٢ ع٩٧٤ ع٩٧٠ فاكس: ٩٧٧٨ ع٩٧٤ ع٩٧٨



April 20, 2023

FX RATES

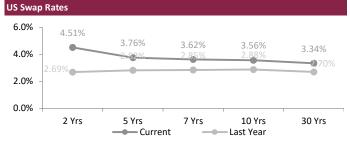
Currencies	Value	Currencies	Value
EUR/USD	1.0984	USD/QAR	3.6400
USD/JPY	134.6900	EUR/QAR	3.9982
GBP/USD	1.2468	JPY/QAR	0.0270
USD/CHF	0.8974	GBP/QAR	4.5384
USD/CAD	1.3460	CHF/QAR	4.0562
AUD/USD	0.6713	CAD/QAR	2.7043
NZD/USD	0.6198	AUD/QAR	2.4435
USD/INR	81.7650	INR/QAR	0.0445
USD/TRY	19.3855	TRY/QAR	0.1878
USD/ZAR	18.1847	ZAR/QAR	0.2002
USD/BRL	5.0753	BRL/QAR	0.7172

Source: Refinitiv Eikon

INTERBANK OFFERING & US SWAP RATES

Duration	Overnight	1 Week	1 Month	3 Month	1 Year
LIBOR	4.81	0.08	4.95	5.25	5.43
EURIBOR	(0.65)	2.90	2.97	3.20	3.79
QAIBOR	5.28	5.30	5.50	5.68	5.98
SAIBOR	5.17	5.27	5.47	5.80	5.75
EIBOR	4.80	4.93	5.12	5.25	5.12
BMIBOR	5.57	5.83	6.52	6.38	6.55
KIBOR	2.44	3.69	3.94	4.25	4.69

Source: Refinitiv Eikon



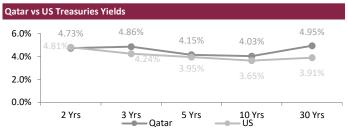
Source: Refinitiv Eikon

FX Commentary

The USD strengthened on Wednesday, lifted by rising Treasury yields, though the GBP gained against the greenback after British inflation stayed above 10% in March and put more pressure on the Bank of England to keep raising rates. The US Dollar index was up 0.2% at 101.99.

The EUR/USD traded down 0.2% at 1.0954 ahead of the release of the final March inflation data for the euro zone. The GBP/USD went up 0.1% at 1.2438 as the pace of annual price rises slowed less than expected in March. The USD/JPY traded up 0.5% at 134.69 as the central bank will maintain its ultra-loose monetary policy. The USD/CNY traded up 0.1% at 6.8850. The USD/CAD went up 0.6% at 1.3460. The risk-sensitive AUD/USD traded down 0.1% at 0.6713 and the NZD/USD traded down 0.2% at 0.6198.

SOVEREIGN YIELD CURVES & CDS SPREAD



Source: Refinitiv Eikon, Investing.com

5 Years CDS	Spread	6M Change
US	42.0	20.5
UK	28.2	(7.0)
Germany	15.0	(12.5)
France	27.0	(8.0)
Italy	104.9	(61.6)
Greece	115.0	(80.1)
Russia	13,775.2	0.0
Japan	24.8	(3.4)

5 Years CDS	Spread 6N	/I Change
Turkey	526.3	(202.9)
Brazil	217.3	(75.7)
Egypt	1,469.0	171.9
Abu Dhabi	40.8	(24.3)
Bahrain	249.6	(58.6)
Dubai	79.2	(48.7)
Qatar	41.8	(22.8)
Saudi Arabia	61.2	(13.9)

Source: Refinitiv Eikon, worldgovernmentbonds.com

ECONOMIC CALENDAR

Time	Country	Event	Period	Survey	Prior
17:00	Euro Zone	Consumer Confid. Flash	Apr	-18.5	-19.2
17:00	US	Existing Home Sales	Mar	4.50mn	4.58mn
Source: Ref	finitiv Eikon				

GCC COMPANY RESULTS

Company Name	Revenues (mn)	YoY (%)	QoQ (%)	Net Profit (mn)	YoY (%)	QoQ (%)
National Bank of Umm Al	189.5	44.0	22.6	139.2	44.1	47.1
United Arab Bank	122.7	5.0	-18.1	54.8	80.2	53.0
Vodafone Qatar	775.9	6.2	-12.8	133.4	24.2	13.0
Mazaya Real Estate Develop	32.5	13.9	-18.1	10.2	-10.3	-13.2
Sharjah Islamic Bank	500.0	25.0	0.3	233.1	24.6	12.7
Dhofar International	1.3	-8.4	477.6	2.7	-21.2	41.9
National Gas Company	22.1	-14.9	68.0	0.1	NA	NA
Oman Cement Company	19.5	17.1	13.3	2.0	126.2	39.1
Dubai Islamic Bank	2755.1	11.7	-2.1	1477.8	11.1	7.3
Easy Lease Motorcycle Rental	70.2	50.5	0.4	4.5	-37.1	-52.9
National Mobile Telecomm	155.3	1.6	-0.2	53.0	529.3	694.4

Source: Refinitiv Eikon; Note: All figures are in local currency

البنك التجاري للخدمات المالية (ذ.م.م.) ص.ب ٢٣٣٣، الدوحة، قطر هاتف: ٩٧٤ ع٩٧٤ + فاكس: ٩٧٧٨ ع٩٧٤ +



April 20, 2023

QSE MAIN FINANCIAL INDICATORS (as on 19th April 2023)

Charle		Dividend Yield	P/B Ratio	P/E Ratio	EPS	BV/Share	Stock Price	
QNB	Company	(%)	(x)	(x)	(QR)	(QR)	(QR)	Company
Comm. Bank of Qatar	QNB							QNB
المبلد	Qatar Islamic Bank	3.61	1.53	10.58	1.62	11.54	17.31	المصرف
Anii lank	Comm. Bank of Qatar	4.42	0.96	8.88	0.62	6.31	5.65	التجاري
البدالي المدالي العلق ا	Doha Bank	4.82	0.34	6.30	0.25	4.54	1.56	بنك الدوحة
البدالي المدالي العلق ا	Ahli Bank	5.13	1.30	13.42	0.29	3.13	3.90	الاهلى
Rayan (3.85 1.03 19.48 0.14 2.59 2.60 الريار Clast First Bank (DFC)	Intl. Islamic Bank	4.04	1.71	15.17	0.64	6.00	9.90	
National Leasing	Rayan	3.85	1.03	19.48	0.14	2.59	2.60	الريان
Dalah 0.00 0.88 0.00 0.14 0.70 0.86 545 5	Qatar First Bank (QFC)	0.00	0.92	13.73	0.07	1.17	0.95	الأول QFC
מוצרים (1900 1.00	National Leasing	4.42	0.53	16.37	0.04	1.32	0.68	الاجارة
Imma	Dlala	0.00	0.88	0.00	-0.14	0.70	0.86	دلالة
Banks Financial Services 3.93 1.17 10.69 0.77 5.20 1.18	Qatar Oman	0.00	0.65	95.39	0.01	0.82	0.54	قطروعمان
Zad Holding Company 4.10 3.22 21.30 0.68 4.47 14.39 راح Odara German Co. Med 0.00 3.23 89.51 0.01 3.03 0.96 Image: I	Inma	1.43	1.34	42.09	0.17	2.67	3.50	إنماء
Gatar (serman Co. Med) 0.00 3.23 89.51 0.01 0.30 0.96 الطيام Salam International 0.00 0.43 10.12 0.05 1.24 0.53 1.44 1.24 1.67 1.74 1.44 1.44 1.44 1.44 1.44 1.44 1.44 1.54 0.00 0.74 2.12 3.60 1.44 <td>Banks & Financial Services</td> <td>3.93</td> <td>1.17</td> <td>10.69</td> <td>0.77</td> <td>5.20</td> <td></td> <td>البنوك والخدمات المالية</td>	Banks & Financial Services	3.93	1.17	10.69	0.77	5.20		البنوك والخدمات المالية
Salam International 0.00 0.43 10.12 0.05 1.24 0.53 1.24 0.54 1.24	Zad Holding Company	4.10	3.22	21.30	0.68	4.47	14.39	زاد
Medicare 460 1.54 20.29 0.28 3.70 5.71 طَالِيمًا السلساء Cinema 1.67 1.70 81.43 0.04 2.12 3.60 السلساء 3.60 السلساء 3.60 السلساء 3.60 1.88 9.25 16.48 3.60 echt 1.80 1.26 0.00 -0.34 1.08 1.36 1.36 echt 1.68 1.70 0.00 0.00 0.16 2.15 5.30 echt 1.80 1.87 1.52 9.95 7.59 1.42 1.80 1.80 1.80 1.80 1.80 1.80 1.80 1.80 1.80 1.80 1.80 1.80 1.80 1.80 0.00 1.61 1.83 3.71 1.81 1.37 1.80 6.00 1.80 1.80 3.71 2.81 1.80 1.80 3.51 1.71 3.86 1.70 3.82 4.71 1.80 4.00 4.00 4.00 4.00 4.00 4.00 4.00	Qatar German Co. Med	0.00	3.23	89.51	0.01	0.30	0.96	الطبية
Cinema 1.67 1.70 81.43 0.04 2.12 3.60 السينيا Odatar Fuel 5.46 1.94 1.590 1.08 9.25 16.48 9.25 16.48 9.25 16.48 9.25 16.48 9.25 16.48 9.25 16.42 0.00 -0.60 2.16 3.36 18.71 2.26 0.00 -0.60 2.16 3.30 18.72 19.72	Salam International	0.00	0.43	10.12	0.05	1.24	0.53	السلام
Data Fuel	Medicare	4.60	1.54	20.29	0.28	3.70	5.71	الرعاية
المراع	Cinema	1.67	1.70	81.43	0.04	2.12	3.60	االسينما
Vidam 0.00 1.26 0.00 -0.34 1.08 1.36 5.30 حجم المناعي Mannai Corp. 1.89 2.45 0.00 -0.60 2.66 5.30 Alexana Alexana Lange Status 1.87 15.29 0.95 7.59 14.42 Alexana Lange Status 0.00 1.16 32.33 0.04 1.18 1.37 1.28 Judy 1.68 17.17 0.25 3.22 3.71 2.81 1.37 1.28 1.40 1.40 1.41 2.91 1.41 1.68 1.71 0.02 3.71 2.81 1.41 1.72 1.72 1.60 1.61 3.60 1.61 3.60 1.61 3.60 1.61 3.60 1.61 3.60 1.11 1.11 2.12 1.60 1.61 3.60 1.11 1.14 2.12 1.60 1.61 3.60 1.11 1.41 2.12 9.00 1.61 3.20 9.00 1.61 3.20 9.	Qatar Fuel	5.46	1.94	15.90	1.08	9.25	16.48	قطر للوقود
المراقب المعادلة الم	Widam	0.00	1.26	0.00	-0.34	1.08	1.36	
المراقب المعادلة الم	Mannai Corp.	1.89	2.45	0.00	-0.60	2.16	5.30	مجمع المناعي
البند المنافق	,				0.95			
المناسسة المالية الما	Baladna	0.00	1.16	32.33	0.04	1.18	1.37	
National Cement Co. 7.77 0.86 11.80 0.35 4.71 3.86 1.71 1.71 1.72	Consumer Goods & Services	4.37	1.68	17.17	0.25	3.22		الخدمات والسلع الاستهلاكية
Industries Qatar 8.86 1.79 8.52 1.46 6.94 12.42 12.42 12.42 12.42 14.45 12.45 14.45 12.45 14.45 12.45 14.45 12.45 14.45 12.45 14.45 12.45 14.45 12.45 14.45 12.45 14.45	Ind. Manf. Co.	4.63	0.76	8.78	0.32	3.71	2.81	التحويلية
The Investors 0.00 1.61 23.69 0.11 1.41 2.12 1.45 1.	National Cement Co.	7.77	0.86	11.80	0.35	4.71	3.86	الاسمنت
The Investors 0.00 1.61 23.69 0.11 1.41 2.12 1.45 1.	Industries Qatar	8.86	1.79	8.52	1.46	6.94	12.42	صناعات قطر
Aamal 6.22 0.64 14.56 0.06 1.25 0.80 الخليج الداولية Gulf International 5.01 1.04 12.78 0.16 1.92 2.00 18.54 Ikeliand 18.57 1.43 14.04 0.14 1.39 1.98 1.08 1.99 1.06 0.16 1.22 1.49 1.20 1.00 1.00 1.06 1.21 1.49 1.20 1.00 1.00 1.00 1.00 1.00 1.00 1.00 1.00 1.00 1.00 1.00 1.00 1.00 1.00 1.00 1.00 1.00 1.00 1.00	The Investors							المستثمرين
Gulf International 5.01 1.04 12.78 0.16 1.92 2.00 الخليج الدولية Mesaieed 5.57 1.43 14.04 0.14 1.39 1.98 1.98 Investment Holding 0.00 1.61 23.69 0.11 1.41 2.12 1.98 QAMCO 6.03 1.22 9.06 0.16 1.22 1.49 2.00 Industrials 7.25 1.39 9.86 0.38 2.68 1.00 1	Electricity & Water	5.76	1.29	10.67	1.55	13.75	16.50	كهرياء وماء
Mesaieed 5.57 1.43 14.04 0.14 1.39 1.98 مسيعيد Investment Holding 0.00 1.61 23.69 0.11 1.41 2.12 1.49 5.57 1.39 0.86 0.16 1.22 1.49 2.14 0.00 0.60 0.16 1.22 1.49 0.00 0.61 1.22 1.49 0.00 0.61 1.22 1.49 0.00 0.61 1.22 1.49 0.00 0.61 1.22 1.49 0.00 0.61 1.22 1.49 0.00 0.61 1.22 1.49 0.00 0.61 1.00 0.00 0.01 1.86 0.00 0.00 0.01 0.00 0.01 0.00 0.01 0.00 0.01 0.00 0.01 0.01 0.01 0.01 0.01 0.01 0.02 1.01 0.02 1.01 0.02 1.01 1.02 1.01 1.01 1.01 1.02 1.02 1.02 1.02 1.02 1.02 1			0.64	14.56	0.06			- 10 -
Mesaieed 5.57 1.43 14.04 0.14 1.39 1.98 مسيعيد Investment Holding 0.00 1.61 23.69 0.11 1.41 2.12 1.49 5.57 1.39 0.86 0.16 1.22 1.49 2.14 0.00 0.60 0.16 1.22 1.49 0.00 0.61 1.22 1.49 0.00 0.61 1.22 1.49 0.00 0.61 1.22 1.49 0.00 0.61 1.22 1.49 0.00 0.61 1.22 1.49 0.00 0.61 1.22 1.49 0.00 0.61 1.00 0.00 0.01 1.86 0.00 0.00 0.01 0.00 0.01 0.00 0.01 0.00 0.01 0.00 0.01 0.01 0.01 0.01 0.01 0.01 0.02 1.01 0.02 1.01 0.02 1.01 1.02 1.01 1.01 1.01 1.02 1.02 1.02 1.02 1.02 1.02 1	Gulf International	5.01	1.04	12.78	0.16	1.92	2.00	الخليج الدولية
QAMCO 6.03 1.22 9.06 0.16 1.22 1.49 قامكو Industrials 7.25 1.39 9.86 0.38 2.68 1.80	Mesaieed	5.57	1.43	14.04	0.14	1.39	1.98	
QAMCO 6.03 1.22 9.06 0.16 1.22 1.49 قامكو Industrials 7.25 1.39 9.86 0.38 2.68 1.80	Investment Holding	0.00	1.61	23.69	0.11	1.41	2.12	استثمار القابضة
Industrials 7.25 1.39 9.86 0.38 2.68 Qatar Insurance 0.00 0.66 84.47 0.02 2.71 1.80 edu Bed Liverance 7.70 0.84 9.53 0.20 2.31 1.95 1.26 General Insurance 0.00 0.23 0.00 -0.61 5.19 1.20 1.12 Alkhaleej Takaful 4.68 0.99 10.75 0.20 2.16 2.14 2.14 Islamic Insurance 5.29 2.79 11.71 0.73 3.04 8.50 1.14 QLM 3.79 2.05 13.98 0.24 1.61 3.30 4.85 1.86 0.63 0.00 0.01 2.52 1.86 0.63 0.00 0.01 2.52 1.86 0.63 0.00 0.01 2.52 1.86 0.63 1.00 0.01 2.52 1.86 0.63 1.00 0.01 2.52 1.86 0.63 1.03 0.01 2.52	QAMCO	6.03	1.22	9.06	0.16	1.22	1.49	قامكو
Doha Insurance 7.70 0.84 9.53 0.20 2.31 1.95 1.90 1.2	Industrials							الصناعات
العامة العلاجة العلاء العلاجة العلاجة العلاجة العلاجة العلاجة العلاء الع	Qatar Insurance	0.00	0.66	84.47	0.02	2.71	1.80	قطر
Alkhaleej Takaful 4.68 0.99 10.75 0.20 2.16 2.14 للحال العليم المسلامية Islamic Insurance 5.29 2.79 11.71 0.73 3.04 8.50 No.00 No.00 1.61 3.30 8.50 No.00 No.00 No.00 1.61 3.30 No.00 No.00 No.00 No.00 0.00 No.00 No.00 No.01 2.52 No.00 No.00 <td>Doha Insurance</td> <td>7.70</td> <td>0.84</td> <td>9.53</td> <td>0.20</td> <td>2.31</td> <td>1.95</td> <td>الدوحة</td>	Doha Insurance	7.70	0.84	9.53	0.20	2.31	1.95	الدوحة
الأساركمية 5.29 2.79 11.71 0.73 3.04 8.50 الأساركمية كيوال إلى الم 3.79 2.05 13.98 0.24 1.61 3.30 كيوال إلى الم 3.79 2.05 13.98 0.24 1.61 3.30 كيوال إلى الم المتحدة للتأمين التأمين المتعددة للتأمية المتعددة المت	General Insurance	0.00	0.23	0.00	-0.61	5.19	1.20	العامة
الأسلامية 5.29 2.79 11.71 0.73 3.04 8.50 الأسلامية QLM 3.79 2.05 13.98 0.24 1.61 3.30 كيو ال ام التعلق العلم المعتمدة التنمية المعتمدة المع	Alkhaleej Takaful	4.68	0.99	10.75	0.20	2.16	2.14	الخليج التكافلي
التأمين للفاجهة المتحدة للتأمين للفاجهة المتحدة للفاجهة المتحددة	Islamic Insurance	5.29	2.79	11.71	0.73	3.04	8.50	
التأمين 1.86 0.63 0.00 0.01 2.52 التأمين 1.84 United Dev. Company 4.84 0.36 10.37 0.11 3.14 1.14 المتحدة للتنمية 4.84 0.36 10.37 0.11 3.14 1.14 1.14 بروة بروة 1.34 بروة 5.38 0.29 5.47 2.51 1.251 بروة 1.34 إذان القابضة 5.47 0.00 0.00 0.73 281.35 0.00 1.26 0.92 مزايا 1.26 0.92 مزايا 1.26 0.00 0.63 16.44 0.04 0.88 0.57 المتحدة 1.29 0.00 0.63 10.88 0.05 1.90 1.20 0.20 0.20 0.20 0.20 0.20 0.20 0.2	QLM	3.79	2.05	13.98	0.24	1.61	3.30	كيو إل إم
United Dev. Company 4.84 0.36 10.37 0.11 3.14 1.14 1.14 Barwa 6.98 0.47 8.53 0.29 5.47 2.51 9.00 Holding 0.00 0.73 281.35 0.00 1.26 0.92 0.92 Mazaya 0.00 0.63 16.44 0.04 0.88 0.57 0.00 Meal Estate 4.95 0.45 10.88 0.05 1.90 0.00 0.00 Vodafone Qotar 6.05 1.29 13.30 0.74 7.59 9.80 0.00 Vodafone Qatar 6.05 1.54 13.21 0.12 1.14 1.65 0.95 1.00 Vodafone Qatar Navigation 4.07 1.33 13.49 0.44 3.92 0.00					0.01	2.52		
Barwa 6.98 0.47 8.53 0.29 5.47 2.51 9.51 Ezdan Holding 0.00 0.73 281.35 0.00 1.26 0.92 0.92 Mazaya 0.00 0.63 16.44 0.04 0.88 0.57 0.57 Real Estate 4.95 0.45 10.88 0.05 1.90 0.00 0.00 0.00 Vodafone Qotar 6.05 1.54 13.21 0.12 1.14 1.65 0.00 <td></td> <td></td> <td></td> <td></td> <td></td> <td></td> <td>1.14</td> <td></td>							1.14	
Ezdan Holding 0.00 0.73 281.35 0.00 1.26 0.92 1.26 Mazaya 0.00 0.63 16.44 0.04 0.88 0.57 مزايا Real Estate 4.95 0.45 10.88 0.05 1.90 0.00						5.47		ير وة
Mazaya 0.00 0.63 16.44 0.04 0.88 0.57 مزايا Real Estate 4.95 0.45 10.88 0.05 1.90 1.90 Ooredoo Ooredoo 4.39 1.29 13.30 0.74 7.59 9.80 Ooredoo Vodafone Qatar 6.05 1.54 13.21 0.12 1.14 1.65 9.80 Ooredoo Vodafone Qatar 4.07 1.33 13.49 0.44 3.92 1.04 1.04 1.02 1.01 1.01 1.01 1.01 1.01 1.01 1.01 1.01 1.01 1.01 1.01 1.01 1.01 1.01 1.01 1.02 1.01 1.02 1.01 1.02 1.01 1.02 1.01 1.02 1.01 1.02 1.01 1.02 1.01 1.02 1.02 1.02 1.02 1.02 1.02 1.02 1.02 1.02 1.02 1.03 1.02 1.03 1.02 1.03 1.02 1.03	Ezdan Holding							
Real Estate 4.95 0.45 10.88 0.05 1.90 1.90 Ooredoo 4.39 1.29 13.30 0.74 7.59 9.80 Ooredoo Vodafone Qatar 6.05 1.54 13.21 0.12 1.14 1.65 1.64 1.65 1.64 1.65 1.64 1.65 1.64 1.65 1.64 1.65 1.64 1.65 1.64 1.65 1.64 1.65 1.64 1.65 1.64 1.65 1.64 1.65 1.64 1.65 1.64 1.65 1.64 1.65 1.64 1.65 1.64 1.65 1.64 1.64 1.65 1.64 1.65 1.64 1.65 1.64 1.64 1.65 1.64 1.65 1.64 1.65 1.64 1.65 1.64 1.65 1.64 1.65 1.64 1.65 1.64 1.65 1.64 1.65 1.64 1.65 1.64 1.65	•	0.00	0.63	16.44	0.04	0.88	0.57	
Ooredoo 4.39 1.29 13.30 0.74 7.59 9.80 Ooredoo Vodafone Qatar 6.05 1.54 13.21 0.12 1.14 1.65 0.61 0.61 0.44 3.92 1.00 1.00 1.00 1.01 <					0.05			العقارات
Vodafone Qatar 6.05 1.54 13.21 0.12 1.14 1.65 1.65 Telecoms 4.77 1.33 13.49 0.44 3.92 1.00 1.01 1.02 1.14 1.02 1.02 1.02 Qatar Navigation 4.07 0.61 9.66 0.89 14.12 8.61 8.61 1.02 14.12 8.61 3.62 1.02 1.02 1.02 1.02 1.02 1.02 1.03 1.07 </td <td></td> <td></td> <td></td> <td></td> <td></td> <td></td> <td>9.80</td> <td></td>							9.80	
Telecoms 4.77 1.33 13.49 0.44 3.92 التصالات Qatar Navigation 4.07 0.61 9.66 0.89 14.12 8.61 الملاحة Gulf warehousing Co 2.76 0.95 8.86 0.41 3.81 3.62 3.62 Nakilat 3.46 1.92 14.32 0.26 2.03 3.76 3.69 Transportation 3.69 1.00 11.71 0.37 4.07 4.07								
Qatar Navigation 4.07 0.61 9.66 0.89 14.12 8.61 Gulf warehousing Co 2.76 0.95 8.86 0.41 3.81 3.62 Nakilat 3.46 1.92 14.32 0.26 2.03 3.76 Transportation 3.69 1.00 11.71 0.37 4.07								
Gulf warehousing Co 2.76 0.95 8.86 0.41 3.81 3.62 مخازن Nakilat 3.46 1.92 14.32 0.26 2.03 3.76 نافلات Transportation 3.69 1.00 11.71 0.37 4.07							8.61	
Nakilat 3.46 1.92 14.32 0.26 2.03 3.76 Transportation 3.69 1.00 11.71 0.37 4.07	•							
Transportation 3.69 1.00 11.71 0.37 4.07								
•							3.73	
	Market	2.73	2.17	18.77	0.31	2.71		

Source: Refinitiv Eikon; Note: The above-mentioned indicators were calculated according to the latest reliable financial data.

DISCLAIMER

It is understood that any opinions expressed by Commercial Bank Financial Services or its affiliates as to the commentary, market information, and future direction of prices of specific securities reflects the views of the individual analyst who issued them, and not necessarily represent the views of Commercial Bank Financial Services or its affiliates in any way. In no event shall CBFS or its affiliates have any liability for any direct or indirect losses incurred in connection with any decision made, action or inaction taken by any party in reliance upon the information provided in this materials or for any delays, inaccuracies, errors in, or omissions of the said information.



Contact: Commercial Bank Financial Services Dealing Room +974 - 44495050 www.cbfin.ga